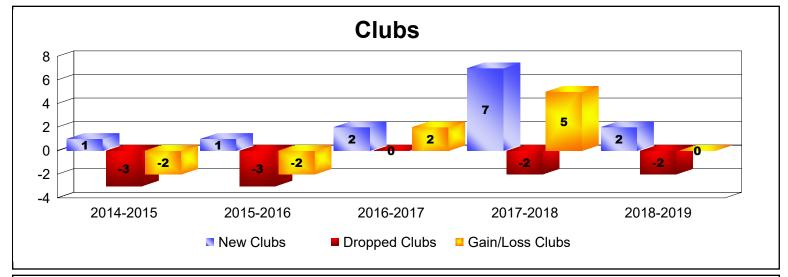
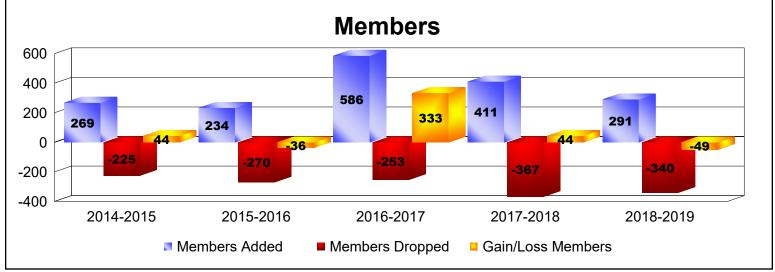
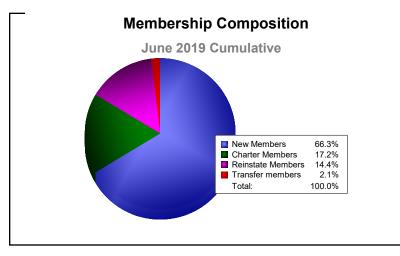
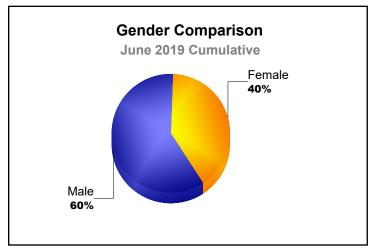
District 413 As of June 2019 Cumulative

Year	New Clubs	Dropped Clubs	Gain/ Loss Clubs	New Members	Charter Members	Reinstate Members	Transfer Members	Total Member Added	Total Members Dropped	Gain/ Loss Members
2014-2015	1	-3	-2	159	60	45	5	269	-225	44
2015-2016	1	-3	-2	164	51	15	4	234	-270	-36
2016-2017	2	0	2	490	75	20	1	586	-253	333
2017-2018	7	-2	5	229	156	23	3	411	-367	44
2018-2019	2	-2	0	193	50	42	6	291	-340	-49
Average	3	-2	1	247	78	29	4	358	-291	67









MBR0065 Page 1 of 1 10/23/2019 1:29:21PM